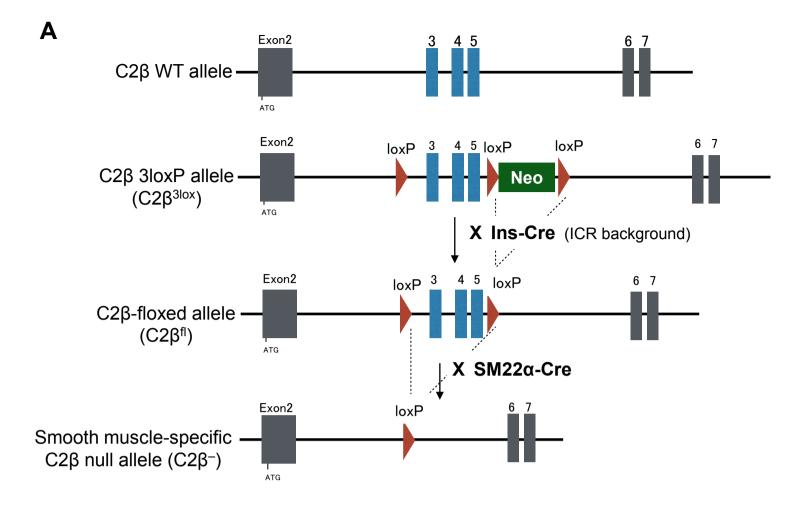
Class II PI3Ks α and β Are Required for Rho-Dependent Uterine Smooth Muscle Contraction and Parturition in Mice

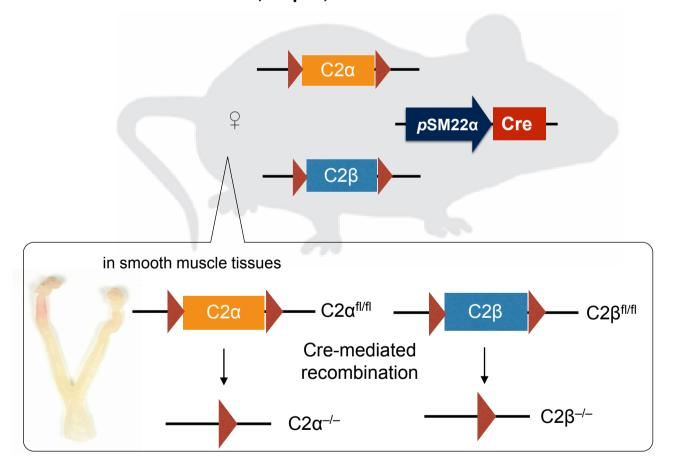
メタデータ 言語: eng 出版者: 公開日: 2019-04-25 キーワード (Ja): キーワード (En): 作成者: メールアドレス: 所属: URL https://doi.org/10.24517/00053884

This work is licensed under a Creative Commons Attribution-NonCommercial-ShareAlike 3.0 International License.



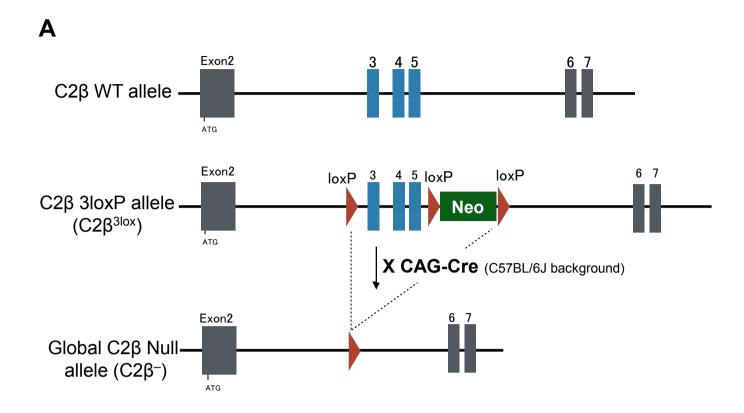




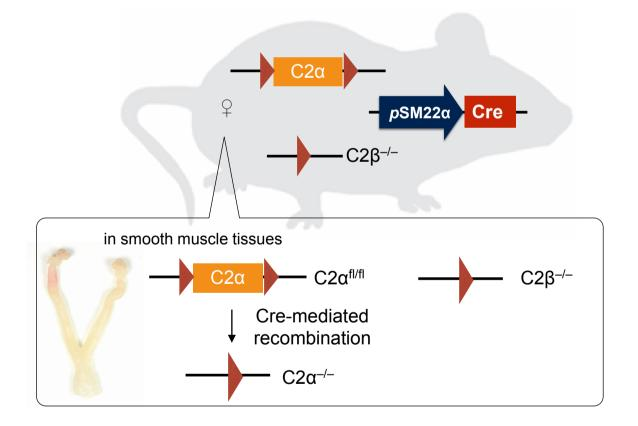


Supplementary Figure 1. Generation of C2 β floxed mice and smooth muscle-specific deletion of C2 α and C2 β .

A. C2 β 3loxP allele has one loxP before exon 3 and the two loxPs franking the neomycin cassette (Neo). To produce C2 β -floxed allele, the Neo was specifically deleted by mating with Ins-Cre mice (ICR strain), which expressed Cre recombinase (Cre) downstream of the insulin promoter in fertilized eggs. C2 β -floxed allele was specifically deleted in smooth muscle by Cre that are expressed by SM22 α promoter. B. In smDKO mice, both C2 α - and C2 β -floxed alleles are specifically deleted in smooth muscle by SM22 α promoter-driven expression of Cre.

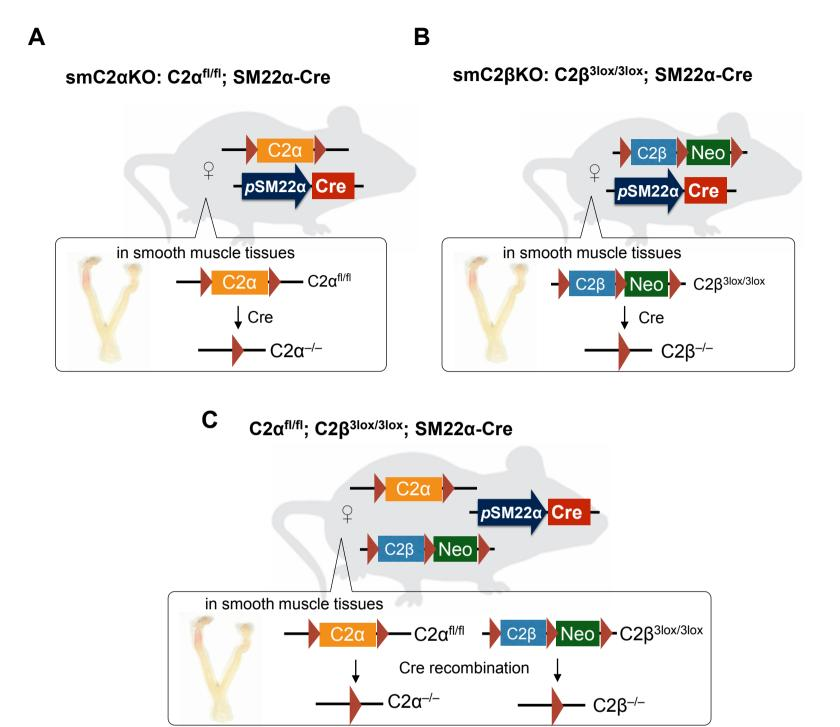


B $C2\alpha^{fl/fl}$; $C2\beta^{-/-}$; SM22 α -Cre



Supplementary Figure 2. Generation of C2 β -null mice and smooth muscle-specific deletion of C2 α -floxed allele in C2 β -null mice.

A. C2 β 3loxP allele-carrying mice were crossed with mice that expressed Cre downstream of the universal CAG promoter, leading to generation of mice with C2 β -null allele. B. C2 α -floxed allele is specifically deleted in smooth muscle by SM22 α promoter-driven expression of Cre.



Supplementary Figure 3 Smooth muscle-specific single deletion of C2 α -floxed allele (smC2 α KO) (A) and C2 β 3loxP allele (smC2 β KO) (B), and deletion of both C2 α -floxed allele and C2 β 3loxP allele (C) by SM22 α promoter-driven expression of Cre.